

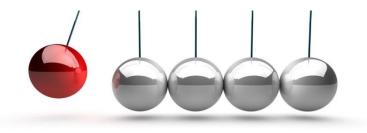
Turning Data into Profit

Our HRIS / POS Clients

Turning Data into Profit



Our Company isi85.com



Founded in 1985, ISI has a proven history of developing trusted, long-term client relationships.

Turning Data into Profit is our strength by delivering the right data, to the right people, at the right time.

We serve a variety of industries including Hospitality/Restaurant, Government, Manufacturing, Distribution, Healthcare, Energy, Construction, and more.

Process Automation

- System Integration
- Application Development
- Data Conversion
- Report Distribution

Reporting & Business Intelligence

- Data Warehousing
- Dashboards & KPI Mgmt
- Ad Hoc & Self-Serve Analytics
- Data Strategy & Governance

Project Leadership

- SQLRx[®] / Remote DBA
- Security
- Disaster Recovery Planning
- PMO & Delivery Mgmt



System Integration

Automated Employee Onboarding

Depending on how many locations and employees you have you're likely starting to feel the pain of manual processes.

Automated Employee Onboarding is the most common service we provide in the HRIS space. This is typically an integration between your HRIS, POS, and potentially other downstream systems as well.

$\mathrm{HRIS} \xrightarrow{} \mathrm{POS}$

We extract Employee Data (New Hires, Rehires, Terms, Updates) from your HRIS and send it to your POS. This eliminates dual entry, improves latency, and improves accuracy. HRIS and POS systems typically expose Developer APIs or other entry points (SFTP) allowing us to programmatically connect the dots.

$POS \rightarrow HRIS$

We also send Punch / Tip data back from the POS to the HRIS system for Payroll. Do you want to Process Payroll or Manage Exceptions?

As you grow, Automation and Scalability is essential.

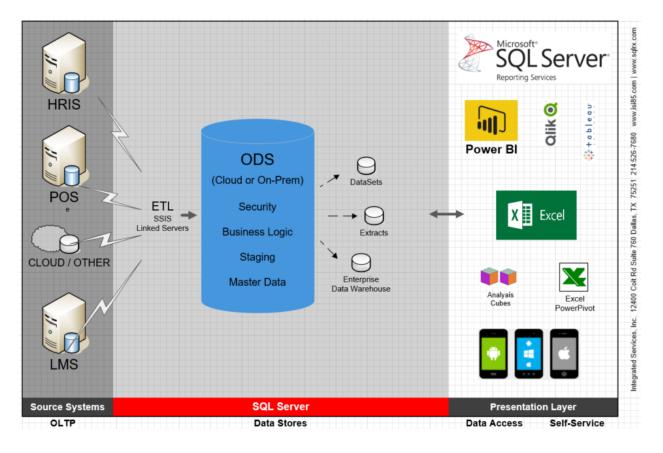




Data Warehousing

To implement Automated Employee Onboarding or any other data-related initiative we'll most likely utilize SQL Server. This will reside on one of your existing servers or we'll help you stand up a new server in the Cloud. This is the beginning of your Data Warehouse / ODS (Operational Data Store)! Data flowing from system to system will pass through and persist in your ODS.

Another popular service we provide is to Load Order/Ticket Detail from the POS and store it in the ODS. This gives us the ability to provide insightful Consolidated Reporting & Business Intelligence to Management. We extract from popular POS systems such as Aloha and Toast but we also pull as needed from supporting systems such as Hot Schedules and Compeat / Ctuit. The sky is the limit once you gain access to your own data!





Custom Application Development



Custom Applications are often required to Bridge the Gap between what your current systems offer and the remainder of what you need to fully automate and run your business most efficiently.

Examples:

- > Tip Pooling Calculations
- Auto Food Prep Recommendations
- Various Workflows / Approvals

We typically also build a custom internal website utilized for defining mappings between systems. Job Codes and Location Codes, for example, seldom match between the HRIS and the POS. These Mappings, Org Chart Definition, Fiscal Calendar Setup, and Report Recipient Setup are just some of the common uses of this custom website.



Reporting & Business Intelligence



SQL Server Reporting Services (SSRS) provides a set of on-premises tools and services that create, deploy, and manage mobile and paginated reports. If you own SQL Server then you own SSRS. We typically use SSRS for:

- > Daily Sales Consolidated
- Product Mix
- Labor Summary
- Server Performance
- ≻ Etc...





Power BI is a Microsoft business analytics solution that lets you visualize your data and share insights across your organization, or embed them in your app or website. Connect to hundreds of data sources and bring your data to life with live dashboards and reports. Power BI is a powerful, affordable option recommended by ISI as your BI launching pad allowing your Power Users to slice and dice:

- > No Ticket No Taco
- What are your pain points?
- > What are opportunities to improve?
- > What anomalies do you have from location to location?





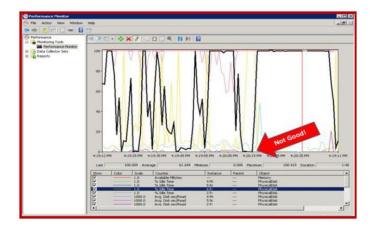


2008 DATA MANAGEMENT SOLUTIONS PARTNER OF THE YEAR-WINNER Database Management

SQLRx / Remote DBA <u>sqlrx.com</u>

SQLRx is a division of ISI providing expertise and assistance to companies needing SQL Server Database Administration services and/or Performance Tuning Analysis assistance.

SQLRx's RemoteDBA - provides a "Part Time DBA" to perform the critical tasks that help keep your SQL Server healthy and in an optimal running state. We offer a FREE HealthCheck which is a live review of your current SQL and Windows performance. All reviews are performed by a Senior DBA while speaking directly with a company staff member to provide observations and recommendations regarding the health of your SQL Server.



SQLRx[®] RemoteDBA[®] Services*

Configuration Review server and database configuration Make recommendations on best practices and optimizations

Backups Create, monitor and verify backups

Maintenance Intelligent maintenance jobs

SQL Server Agent Jobs Long running job monitoring Review of existing jobs

Security User administration

Logs Review SQL and Windows event logs

Performance Performance monitoring of over 150 perfmon counters

Storage Capacity plan

SQL Server Updates Hotfix and Service Pack notification





Data Conversion



When moving to a new HRIS system likely major Data Conversion is required. If large or numerous data sources including .CSV or Excel extracts need programmatic massaging, mapping, and transformation – we can help. We either use SQL Server Integration Services (SSIS) and/or .NET console apps to accomplish the needed data conversion tasks.

Examples of Data Conversion:

- > Mapping legacy HRIS exports to the selected HRIS system's desired format
- > Loading POS punch exports and converting to HRIS format







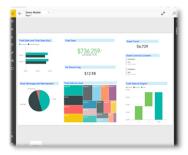


Power BI Demo

<u>PC</u>

CLICK HERE to view the Desktop Browser Power BI Demo

- User: isiCafe@isi85.com
- Desta Password: isi85.com
- □ Use the 'Select Location(s)' and/or 'Week Ending' filters to the report
- □ Use the ellipses (...) in the upper right corner to export to Excel



<u>Mobile</u>

- Download the 'Microsoft Power BI' app from the App Store
- Open the app
- Tap 'Get Started'
- Tap 'Power Bl' to connect
- User: isiCafe@isi85.com
- Password: isi85.com
- □ You're good to go! Tap 'Start Exploring'
- The application will ask 'Let Power BI Send Notifications?' Click 'Not now'
- From the Workspaces menu, tap "ISI Cafe Mobile Demo"
- Tap 'Reports'
- Tap 'ISI Cafe Mobile Demo'
- The application will ask 'Allow Power BI access to your location? Click 'Not now'
- Try both portrait and landscape mode on your phone for different views







Case Study

Challenge

Solution

Results

• Enterprise systems were not connected • Heavy manual processes Needed more visibility to data Restaurants food prep amounts were not accurate Latency •ODS (Operational Data Storage)/Data Warehouse development for multiple source data integrations: •HR-Ultipro/Equifax/Taleo Payroll-Paychex/Money Network •Restaurant/POS-Ctuit/Aloha/MenuLink/HR Bridge/Hot Schedules •Automated BI Report Distribution •Performance Management Dashboards Internal Web Applications Administrative Controls Ad-hoc reporting Access to daily Automated Prep Sheets Streamlined & Automated Processes Error reduction Improved efficiency • Management visibility to Food Waste Summary and other critical KPIs • Minimized latency





Case Study

Challenge

- Enterprise systems were not connected
- Heavy Manual processes
- Latency

Solution

- ODS (Operational Data Storage)/Data Warehouse development for multiple source data integrations:
- HR-People Matter
- Payroll-ADP
- Restaurant/POS-Aloha/MenuLink/HR Bridge
- Internal Web Applications
- Administrative Control

Results

- Streamlined & Automated Processes
- Error reduction
- Improved efficiency
- Minimized latency







Challenge

- Cost prohibitive, expensive vendor-provided data warehouse reporting
- Polling process at remote locations slow to update Data Warehouse due to latency issues
- Process to update or add new calculations to Data Warehouse costly and time consuming

Solution

- New SSIS build for extraction-transformationload processes to load Data Warehouse from Aloha files
- Developed Data Warehouse concepts including multidimensional database modeling in existing instance of SQL server Analysis Services

Results

- Full elimination of costly vendor-provided software
- Streamlined & automated load of polling data into Data Warehouse
- Improved reliability, consistency and frequency of ODS and Data Warehouse updates
- Enabled acceleration of the availability and depth of data available to filed management



Contact Us

Mark White | Principal 214.675.9934 <u>markw@isi85.com</u>

37 Years of Credibility and Trust

